
## NOGVA

# SCANIA DI09 074M

> 199-199 KW @ 1500-1800 RPM

- > Unit injector
- > Wet cylinder liners
- > Separate cylinder heads
- > Excellent fuel economy
- > Low emissions



#### **Scania Auxiliary Engine**

Scania marine engines are designed for strength and durability. The basis of the design is an optimized cylinder block with replaceable water-cooled cylinder liners.

Individual cylinder heads with four valves per cylinder offers easier service and access for repairs. The engine is controlled by Scania EMS system that monitors the engines systems and verifies that the correct amount of fuel is delivered through the engines electronically controlled unit injectors. Scania EMS ensures low fuel consumption and the cleanest possible exhaust. The engine is type approved by the major classification societies and meets the current environmental standards.

Rated power and fuel consumption				
RPM / Hz	<u>1500 / 50</u>	<u>1800 / 60</u>		
Generator effect	199 kW	199 kW		
Torque	1267 Nm	1056 Nm		
Fuel Consumption 100%	194 g/kWh	200 g/kWh		
Fuel Consumption 75%	198 g/kWh	205 g/kWh		
Fuel Consumption 50%	207 g/kWh	218 g/kWh		
Emission ratings	EU Stage IIIa US Tier 2 and IMO Tier II			

#### Standard equipment

- > Nogva Motor Computer V2-G
- > Electronic regulation
- > 2-pole electrical system
- > Heat exchanger
- > Exhaust compensator
- > Silencer
- > Bilge pump for lub.oil
- > Engine brackets
- > Water cooled manifold
- > Vibration isolators
- > Base frame in steel
- > Heat elements in generator
- > With droop transformer for parallel operation
- > Closed crankcase ventilation with filter

#### **Optional equipment**

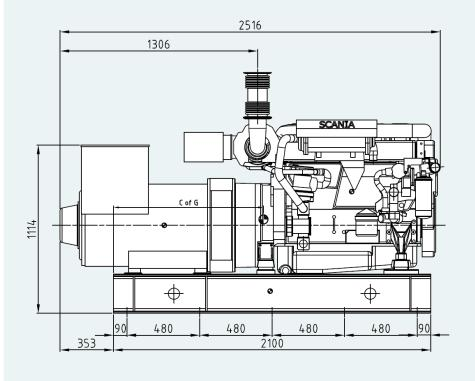
- > Box cooler / Keel cooler
- Radiator cooling
- > Engine heater

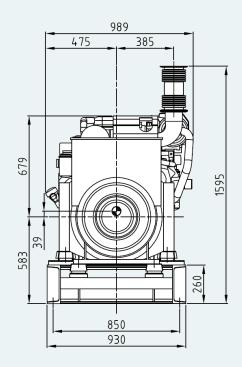
## SCANIA DI09 074M

General Data		Exhaust System		
Model	DI09 074M	RPM / Power	<u>1500 / 199 kW</u>	1800 / 199 kW
Number of cylinders	5	Exhaust temperature	392 °C	355 °C
Engine type	In-line, 4-cycle	Exhaust flow	$32,0 \; m^{3/_{min}}$	$35,6  m^{3/_{min}}$
Aspiration	Turbocharged	Air consumption	$14,3 \ m^{3/_{min}}$	$16,9 m^{3/_{min}}$
Bore and stroke	130 x 140 mm	Heat rejection		
Displacement	9,3 L	To coolant*	144 kW	152 kW
Compression ratio	18:1	To main coolant circuit**	118 kW	121 kW
Injection system	Unit injector, PDE	To charge air cooler circuit**	26 kW	31 kW
Oil capacity	Min 32 - Max 38 liter	To exhaust gas	114 kW	118 kW
Oil change intervals	500 hours	To surrounding air	9 kW	9 kW
Oil cleaner	Centrifugal and filtration	Cooling System	HE	KC
Electrical system	2-pole, 24V, DC	Coolant capacity	30 L	18 L
Starter (standard)	2-pole, 24V, 7kW	Coolant temperature	90-95 °C	83-88 °C
Alternator (standard)	2-pole, 28V, 100A	Opening temperature	80/87 °C	75 °C
Weight with HE	1150 kg	Coolant flow @ back pressure in CAC circuit**	L/min @ bar 200 @ 0,5	L/min @ bar 240 @ 0,7
Weight with KC	1044 kg	Coolant flow @ back pressure in main circuit	L/min @ bar 370 @ 0,5	L/min @ bar 460 @ 0,7

<sup>\*</sup>Heat exchanger engines (HE) - \*\*Keel cooled engines (KC)

### **Dimensions with Stamford HCM434CDE-2**





BRIKK AS	T:	+4770208400
	F:	+47 70 20 84 01

