
NOGVA

SCANIA DI16 075M

> 430-468 KW @ 1500-1800 RPM

- > Unit injector
- > Wet cylinder liners
- > Separate cylinder heads
- > Excellent fuel economy
- > Low emissions



Scania Auxiliary Engine

Scania marine engines are designed for strength and durability. The basis of the design is an optimized cylinder block with replaceable water-cooled cylinder liners.

Individual cylinder heads with four valves per cylinder offers easier service and access for repairs. The engine is controlled by Scania EMS system that monitors the engines systems and verifies that the correct amount of fuel is delivered through the engines electronically controlled unit injectors. Scania EMS ensures low fuel consumption and the cleanest possible exhaust. The engine is type approved by the major classification societies and meets the current environmental standards.

Rated power and fuel consumption				
RPM / Hz	<u>1500 / 50</u>	<u>1800 / 60</u>		
Generator effect	430 kW	468 kW		
Torque	2737 Nm	2483 Nm		
Fuel Consumption 100%	201 g/kWh	207 g/kWh		
Fuel Consumption 75%	202 g/kWh	207 g/kWh		
Fuel Consumption 50%	206 g/kWh	215 g/kWh		
Emission ratings	EU Stage IIIa US Tier 2 and IMO Tier II			

Standard equipment

- > Nogva Motor Computer V2-G
- > Electronic regulation
- > 2-pole electrical system
- > Heat exchanger
- > Exhaust compensator
- > Silencer
- > Bilge pump for lub.oil
- > Engine brackets
- > Water cooled manifold
- > Vibration isolators
- > Base frame in steel
- > Heat elements in generator
- > With droop transformer for parallel operation
- > Closed crankcase ventilation with filter

Optional equipment

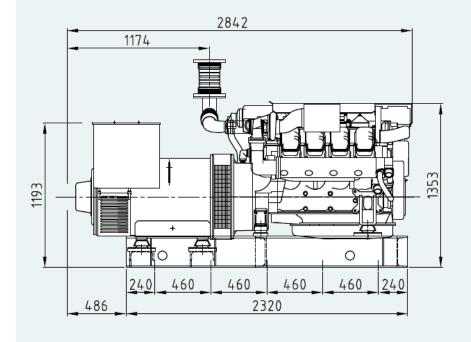
- > Box cooler / Keel cooler
- Radiator cooling
- > Engine heater

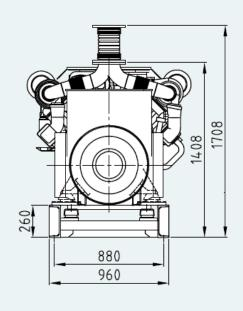
SCANIA DI16 075M

General Data		Exhaust System		
Model	DI16 075M	RPM / Power	1500 / 430 kW	1800 / 468 kW
Number of cylinders	V-8	Exhaust temperature	452 °C	417 °C
Engine type	4-cycle	Exhaust flow	69,9 $m^{3/_{min}}$	84,1 $m^{3/_{min}}$
Aspiration	Turbocharged	Air consumption	$27,0 \; m^{3/_{min}}$	$35,5 m^{3/min}$
Bore and stroke	130 x 154 mm	Heat rejection		
Displacement	16,4 L	To coolant*	325 kW	371 kW
Compression ratio	17,4:1	To main coolant circuit**	269 kW	293 kW
Injection system	Unit injector, PDE	To charge air cooler circuit**	56 kW	78 kW
Oil capacity	Min 40 - Max 48 liter	To exhaust gas	263 kW	306 kW
Oil change intervals	500 hours	To surrounding air	21 kW	23 kW
Oil cleaner	Centrifugal and filtration	Cooling System	HE	KC
Electrical system	2-pole, 24V, DC	Coolant capacity	63 L	50 L
Starter (standard)	2-pole, 24V, 7kW	Coolant temperature	86-91 °C	78-83 °C
Alternator (standard)	2-pole, 28V, 100A	Opening temperature	80/87 °C	75 °C
Weight with HE		Coolant flow @ back pressure in CAC circuit**	L/min @ bar 200 @ 0,5	L/min @ bar 240 @ 0,7
Weight with KC	1600 kg	Coolant flow @ back pressure in main circuit	L/min @ bar 370 @ 0,5	L/min @ bar 460 @ 0,7

^{*}Heat exchanger engines (HE) - **Keel cooled engines (KC)

Dimensions with Stamford HCM534CDE-2





NOGVA MOTORFABRIKK AS	T:	+4770208400
N-6280 SØVIK	F:	+47 70 20 84 01

E-POST:	firmapost@nogva.no	
	> nogva.no	

